Monthly Operations Report

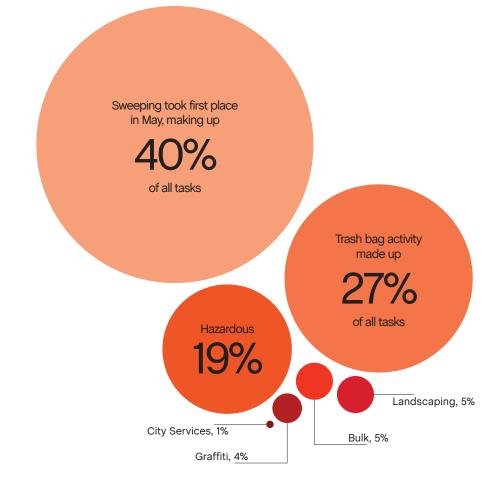


May 2020



40,000 Total pounds of garbage removed

May's trash haul represents a +28% increase from April.



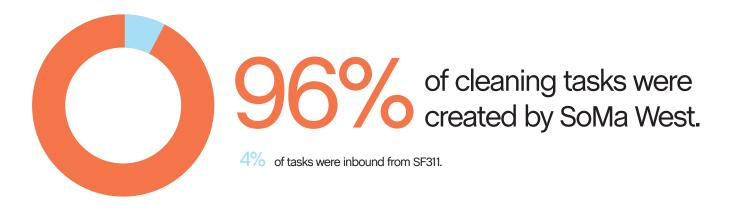
11,811

Total cleaning tasks completed

•	4,732 Sweeping Tasks	40%
•	3,167 Trash Bag & Pickup Tasks	27%
•	2,235 Hazardous Tasks 375 Needle pickups, 1,433 Needles 1,852 Code Brown 8 Vomit	19%
•	571 Bulk Removal Tasks	5%
•	546 Landscaping Tasks 380 Tree Wells 26 Tree Trimmings 140 Weeding	5%
•	450 Graffiti Tasks	4%
•	110 City Services 98 SF311 Outbound 7 911 Outbound 5 Non-Emergency	1%

Highlights

Sources



Trash Bag activity is excluded.

Task Trends

Task activity increased

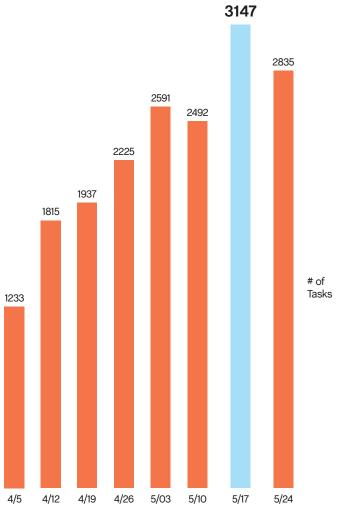


month-over-month, with weekly activity breaking **3,000** tasks for the first time.

On average, task activity increased by

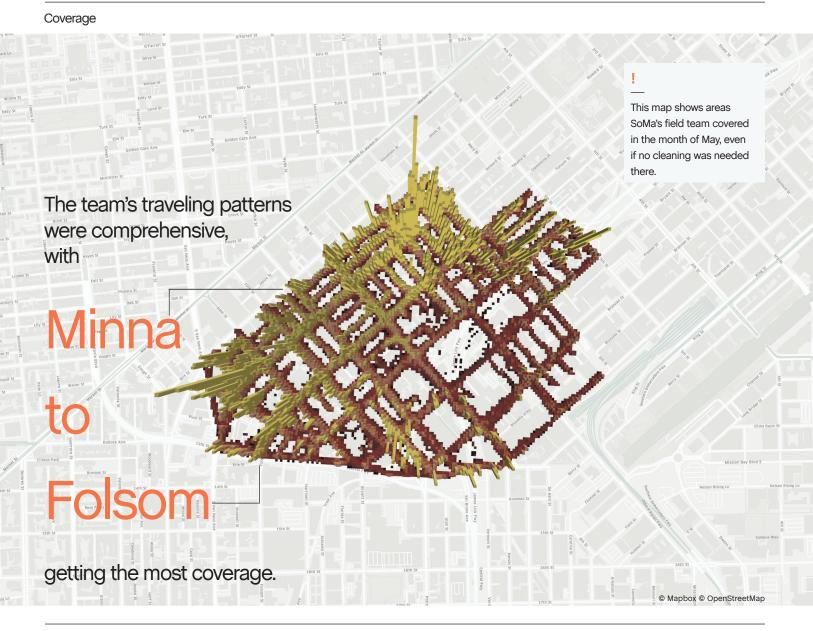
81 tasks

week-over-week in May.



Weeks

Highlights



Major Task Timelines

Trash Bags

Trash bags filled up in about 1 hour, and were picked up in 13 minutes.

Sweeping

Sweeping tasks were assigned in 1 hour (when inbound), and completed in another 1.5 hours.





Employee Spotlight

Jia | SoMa West CBD



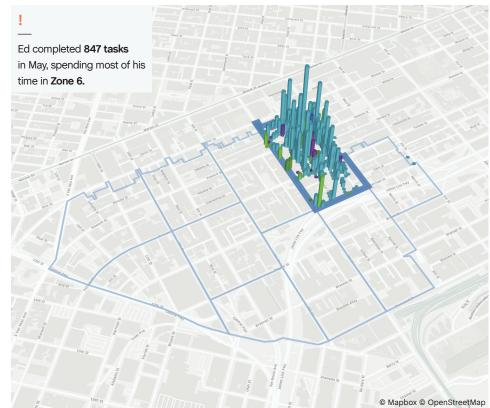
Edwin Moore (Ed)

Employee of the Month ★

Ed started with Soma West during the 1st week of April. Since then he has learned his position and made numerous friends in the community within his respective Zone. He primarily works Zone 6 which covers Minna to Harrison St and is between 6th and 7th St. Ed is a big WWE fan and you can always catch him listening to his favorite jams while working.

Photo credit: Twitter // @somethi65363644

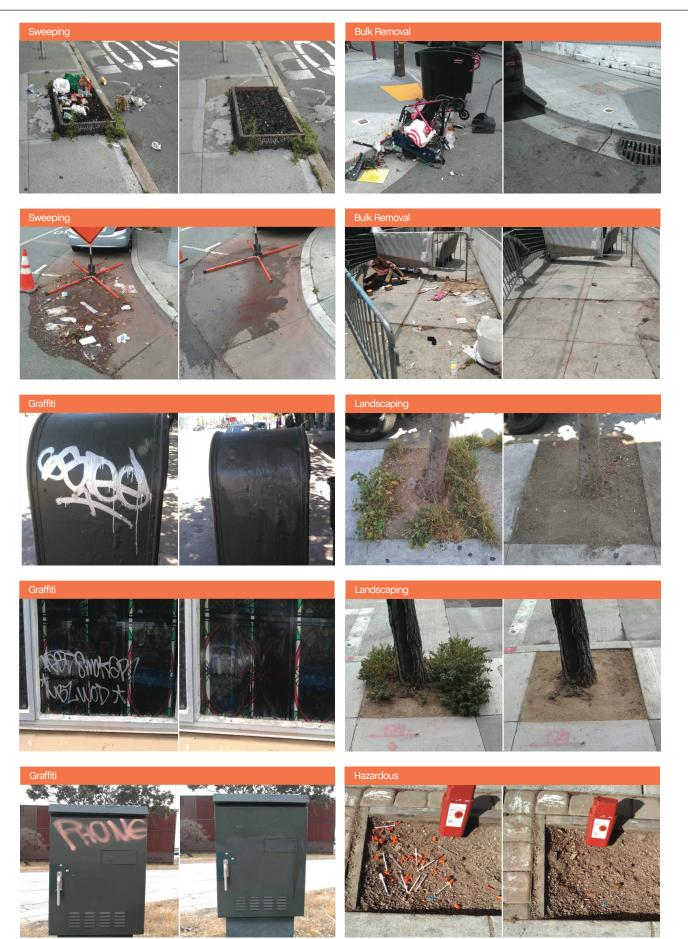
Monthly Tasks Map





Before & After

Jia | SoMa West CBD





Powered by Jia